Auto-Size Costumes (Apparel)

Last Modified on 11/03/2020 12:34 am EST

See a (1:18) video tutorial on how to Auto-Size Costumes

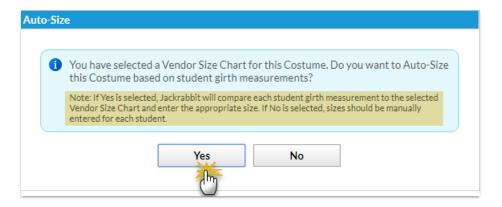
Jackrabbit can automatically assign a size to students in a class based on their girth measurement and the size chart associated with the costume that has been added to the class.

To use the auto-size feature you must first:

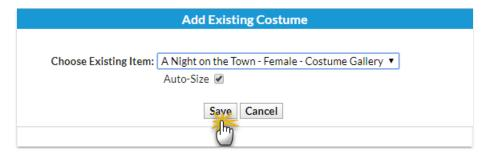
- Assign students a girth measurement (see Assign Sizes to Students)
- Create a vendor and vendor size chart (seeCreate Costume (Apparel) Vendors and Vendor Size Charts)
- Create a costume with an assigned vendor size chart and add it to the class (seeAdd Costumes
 (Apparel) to Classes and Students)

Auto-Size Costume(s) for an Individual Class

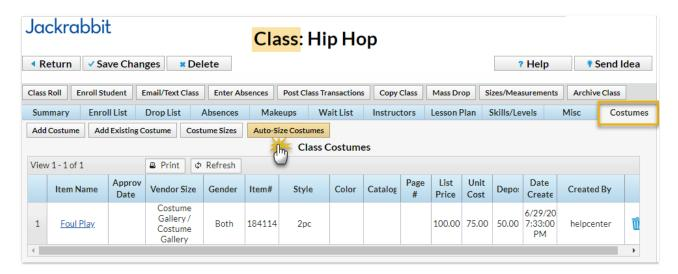
When you add a new costume that has a selected vendor size chart to a class you are given the option to auto-size the costume for the students currently enrolled in the class.



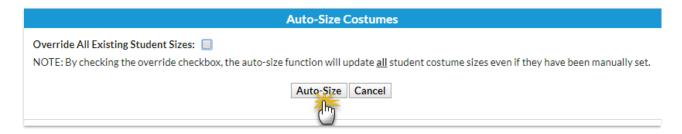
When adding an existing costume to a class you are also given the option of auto-sizing the costume for the students in the class.



Additionally, you can auto-size a costume that has already been added to the class using the **Auto-Size Costumes** button on the *Costumes* tab of the *Class* record.



If you have already manually added costume sizes to the students in the class you can select whether or not you want to override those measurements and replace them with the automatically generated sizes.



Auto-Size Costume(s) for Multiple Classes

You can auto-size costumes in multiple classes at once from the *Tools* menu > *Costume*Management with the Auto-Size Costumes option. Use the criteria to select the classes that you are looking to automatically size costumes for by filtering by: session, classes, instructor(s), or vendor(s).

You are given the option of overriding all existing costume sizes and updating them with the new auto-size information.

| Auto-Size Costumes |
|---|
| This will auto-size costumes based on student girth ("Do Not Order" will be excluded). Override All Existing Student Sizes: |
| NOTE: By checking the override checkbox, the auto-size function will update <u>all</u> student costume sizes even if they have been manually set. |
| Auto-Size costumes in Classes: |
| Session: Summer 2018 ▼ Adult Tap Hip Hop |
| (Select one or more classes by holding the CTRL key) |
| Instructor(s): Dianne Harris ▼ |
| Vendor(s): Costume Gallery DreamWhere Hats & More |
| (Select one or more vendors by holding the CTRL key) |
| Auto-Size Cancel |
| Zhŋ |

Learn How to Avoid Auto-Sizing Overlap



Girth sizes CAN overlap in a size chart. If girth sizes overlap, Jackrabbit's auto-size feature selects the first size that matches.

Many costume companies overlap girth sizes. When the auto-size feature in Jackrabbit is used and a student's girth falls into two size ranges, Jackrabbit will select the first size it detects. One way to avoid this is to adjust girth ranges based on your organization's knowledge of specific costume companies. Rather than create size charts for the vendor in Jackrabbit that overlap, an organization may adjust the girth ranges based on their knowledge of the way the costume company sizes.

In this example of a major costume company child and adult size charts, girth ranges overlap both from one size to the next size up and also from from Child Large through Adult Petite. The organization has chosen to adjust the girth 'from' size so that they do not overlap. They will also will change the max girth on the Child Large to 53.5 and omit the Child X-Large and Child XX-Large.

Major Costume Company Size Chart Example:

| Children's | | | | | | | | | |
|------------|------------------|----------------|---------------|--------------------|---------------|--------------|---------------|-----------------|--|
| Children | XXSC XX-Small | XSC X-Small | SC Small | IC Intermediate | MC Medium | LC Large | XLC XLarge | XXLC XXLarge | |
| Bust | 20" - 22" | 22" - 25" | 25" - 27" | 27" - 29" | 29" - 31.5" | 31.5" - 34" | 36" - 39 5" | 39 5" - 42" | |
| Waist | 18.5" - 19.5" | 19.5" - 21.5" | 21.5" - 23" | 23" - 24.5" | 24.5" - 26" | 26" - 28" | 29" - 32" | 32" - 36" | |
| Hips | 20" - 22.5" | 22.5" - 24.5" | 24.5" - 26.5" | 26.5" - 29" | 29" - 32" | 32" - 36" | 37" - 40.5 | 10.5" - 44" | |
| Girth | 32" - 35.5" | 35.5" - 39.5" | 39.5" - 43.5" | 43.5" - 47.5" | 47.5" - 51.5" | 51.5'(- 56") | 55" - 60" | 60" 64" | |
| Inseam | 17" | 18" | 20" | 24" | 26" | 30" | 30.5" | 31" | |

| Adult | | | | | | | | | | |
|--------|--------------|-------------|---------------|---------------|---------------|-----------------|--|--|--|--|
| Adult | PA Petite | SA Small | MA Medium | LA Large | XLA XLarge | XXLA XXLarge | | | | |
| Bust | 31" - 33" | 34" - 36.5" | 36.5" - 39.5" | 39.5" - 43" | 43" - 46.5" | 46.5" - 51.5" | | | | |
| Waist | 22" - 24" | 24.5" - 27" | 27" - 30" | 30" - 33" | 33" - 37.5" | 37.5" - 43" | | | | |
| Hips | 31" - 33.5" | 34" - 36.5" | 36.5" - 39.5" | 39.5" - 43" | 43" - 47.5" | 47.5" - 52" | | | | |
| Girth | 53" - 56" | 57" - 60" | 60" - 63.5" | 63.5" - 66.5" | 66.5" - 70.5" | 70.5" - 75.5" | | | | |
| Inseam | 31" | 32" | 32.5" | 33.5" | 34" | 34" | | | | |

Same Size Chart Created in Jackrabbit:

